

MCDOT's Realignment

"Change is always the perfect time for reflection."



MCDOT's Realignment

The Assets and Special Project Branch was created to collect and manage data

to help drive our decisions for the future regarding how we can best maintain and operate our roadways.



Assets & Special Projects Branch





Challenges: PMP - AMP Transition

Essential to coordinate agency management strategy including proactive maintenance





Challenges: Multi-Criteria Management

Current:

- Overall Condition Index (OCI)
- Pavement Condition Index (PCI)
- International Roughness Index (IRI)
- Ruth Depth Index (RDI)

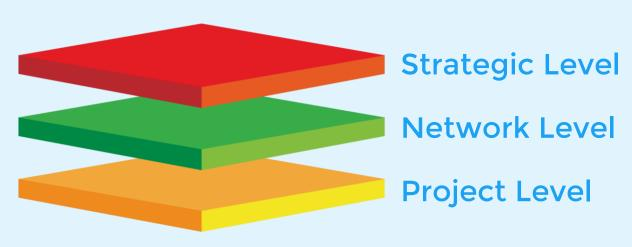
Future:

- Structural Condition Index (SCI)
- Cracking Index (CI)
- Traffic Volume Index (TVI)



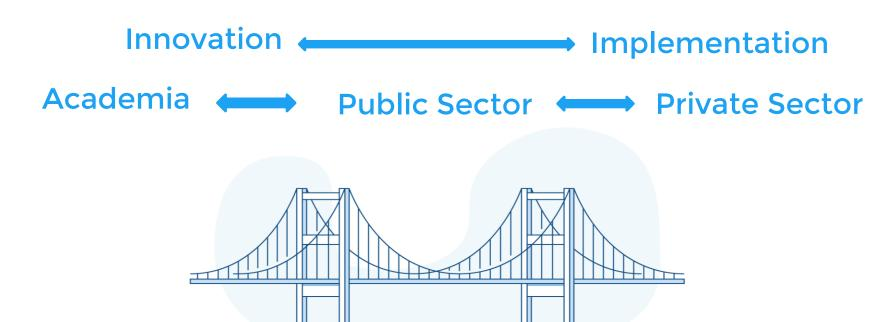
Challenges: Multi-Level Management

Improving Synergy within:



Challenges: Multi-Sector Management

Building the Bridge



Achievements: Pavement Inspections

- **❖ ASTM D6433 Training**
- Inertial Profiler Training
- ❖ 100% Paved Network



Achievements: Database Management

Robust and reliable data

- Pavement Condition
- Roughness and Rutting
- ROW Pictures
- Maintenance History



Achievements: QC/QA Plan

Consistency and Repeatability

- Inertial Profiler
- Pavement Inspections
- Data entry process



Achievements: Project Planning

Preservation Plan

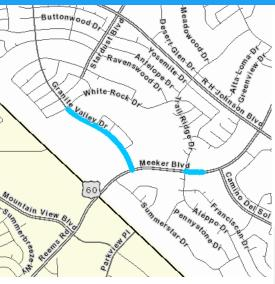
- FY23 + Test Locations
- Multi-year FY24-FY28 (in progress)







Meeker Blvd and Granite Valley Dr Improvements



TT0602

Roadway Paving Phase: Design

Scoping Schedule: Summer 2019

| Phase | FY23 | FY24 | FY25 | FY26 | FY27 | FY FY23 to FY27 Total |
|---------------|-----------|-----------|---------|------|------|--------------------------|
| Scoping | - | - | - | - | - | - |
| Design | 5,000 | 5,000 | | | | |
| Construction | 2,007,000 | 1,455,000 | 552,000 | - | - | - |
| Project Total | 2,012,000 | 1,460,000 | 552,000 | - | - | - |

Sun Lakes Pavement Rehabilitation Units 11-22




TT0623

Roadway Improvements Phase: Design

Design Schedule: Spring 2019

| Phase | FY23 | FY24 | FY25 | FY26 | FY27 | FY FY23 to FY27 Total |
|---------------|-----------|-----------|-----------|------|------|--------------------------|
| Scoping | - | - | - | - | - | - |
| Design | 10,000 | 5,000 | 5,000 | | | |
| Construction | 9,885,000 | 4,550,000 | 5,335,000 | - | - | - |
| Project Total | 9,895,000 | 4,555,000 | 5,340,000 | | | |

Eagle Eye Road at Tiger Wash



Drainage Improvement Phase: Design

Construction Schedule: Spring 2023

TTO412

| Phase | FY23 | FY24 | FY25 | FY26 | FY27 | FY FY23 to FY27 Total |
|---------------|------------|---------|-----------|-----------|------|--------------------------|
| Scoping | - | - | - | - | - | - |
| Design | 27,000 | 27,000 | | | | - |
| Construction | 13,431,000 | 625,000 | 6,580,000 | 6,226,000 | - | - |
| Project Total | 13,458,000 | 652,000 | 6,580,000 | 6,226,000 | - | - |

University Drive Pedestrian & Cyclist Improvements



TT0612

Roadway Improvements Phase: Design

Construction Schedule: Fall 2023

| Phase | FY23 | FY24 | FY25 | FY26 | FY27 | FY FY23 to FY27 Total |
|---------------|-----------|--------|-----------|------|------|--------------------------|
| Scoping | - | - | - | - | - | - |
| Design | 20,000 | 20,000 | | | | - |
| Construction | 3,311,000 | - | 3,311,000 | - | - | - |
| Project Total | 3,331,000 | 20,000 | 3,311,000 | - | - | - |

Sun Valley Parkway Restoration Phase 5

TT0612

Roadway Maintenance

Phase: Design

Construction Schedule:

Spring 2023

| Phase | FY23 | FY24 | FY25 | FY26 | FY27 | FY FY23 to FY27 Total |
|---------------|-------|-------|------|------|------|--------------------------|
| Scoping | - | - | - | - | - | - |
| Design | 5,000 | 5,000 | | | - | |
| Construction | - | - | - | - | - | - |
| Project Total | 5,000 | 5,000 | - | - | - | - |

Notify MCDOT (SeeClickFix) - Mobile App



